
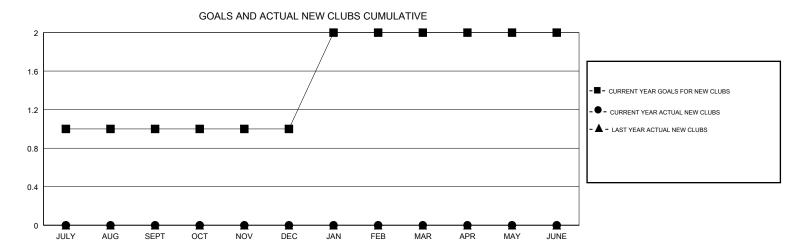


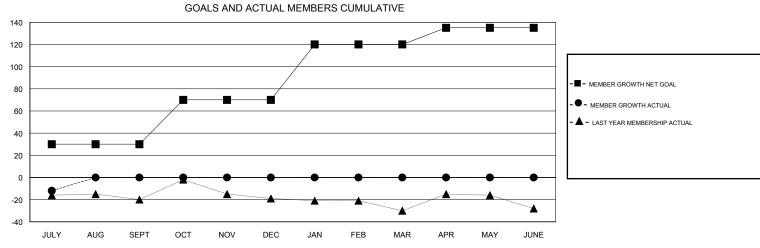
MONTHLY MEMBERSHIP PROGRESS REPORT

District N 2

Results as of: 07/31/2018







DROPPED CLUBS: 0 DROPPED MEMBERS		5 CLUBS OF 69 ADDED 1 OR MORE NEW MEMBERS	GENDER DISTRIBUTION MALE 1,191 (67.40%) FEMALE 576 (32.60%) Women Percentage Fiscal Year Goal: 30%	
DECEASED	2	CLICK HERE FOR CUMULATIVE MEMBERSHIP DATA	TOTAL FAMILY UNIT MEMBERS	358
CLUB CANCELLED	0			400
OTHER	18		FAMILY MEMBERS PAYING HALF DUES	183
TOTAL	20			